
Hillsborough County 2045 Population and Employment Projections and Allocations Project Update

Planning Commission March 12, 2018



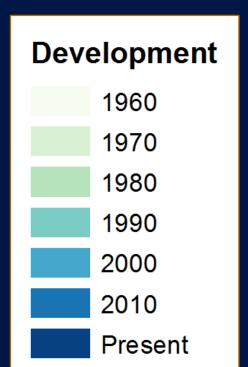
What will Hillsborough County look like in 25 years?

- Working with County and City Staff and other stakeholders to determine:
 - Where will we grow?
 - How will we grow?
 - What does this mean for...
 - Transportation?
 - Housing?
 - Infrastructure?
 - Schools?



Land Use Trends

Developed land: Present



49,600 acres

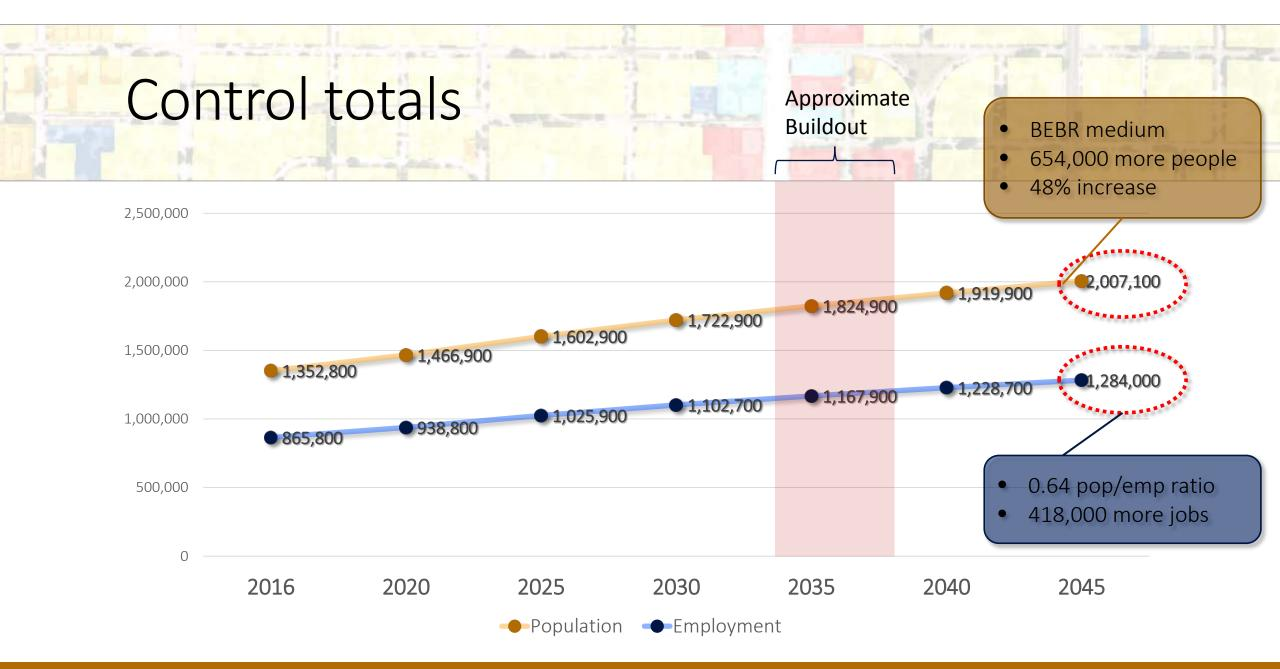
Vacant, developable and redevelopable land within the Urban Services Area.

Source: Hillsborough County MPO



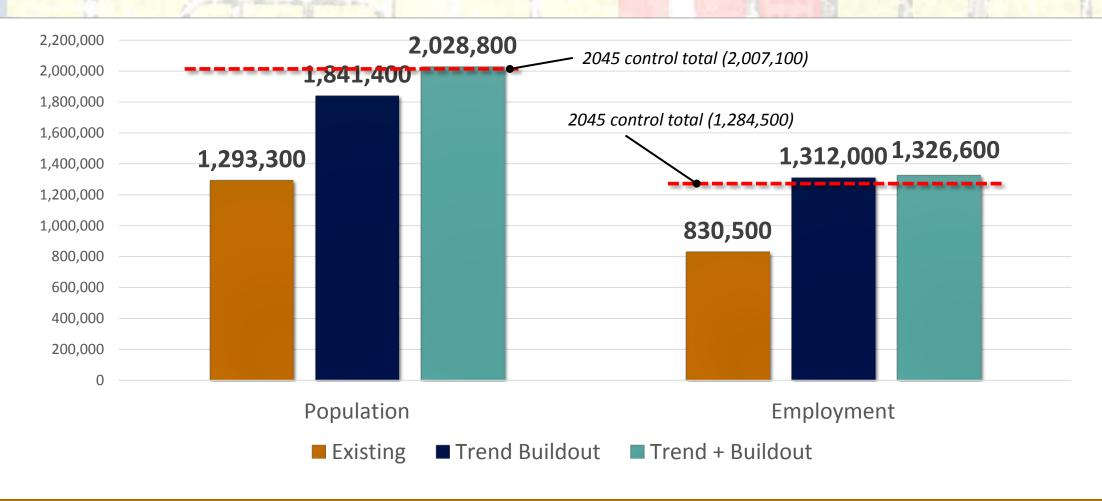








Buildout population and employment





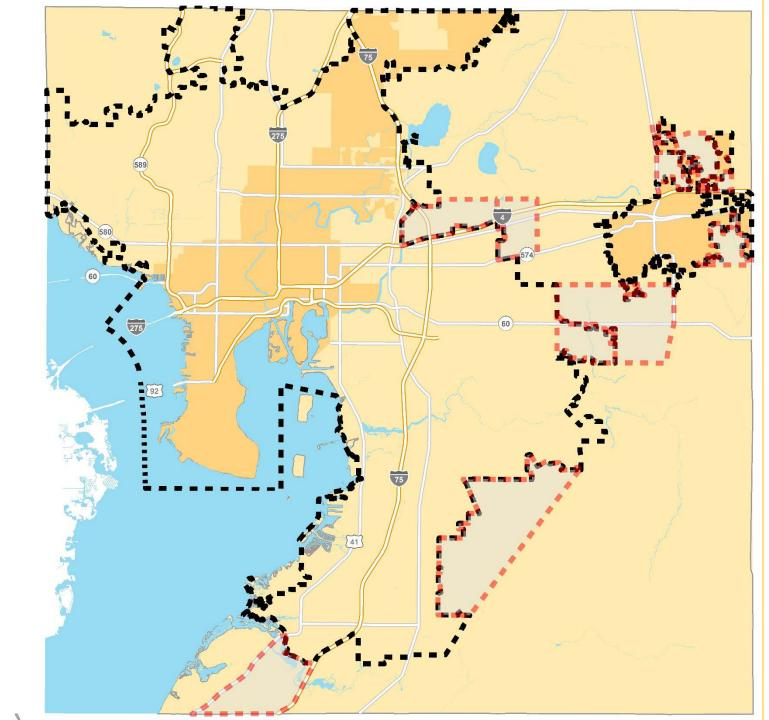
Urban Service Area Expansion



Existing Urban Services Boundary



Expansion Area



Buildout & 2045 population and employment by jurisdiction

	Population			Employment		
	Base Year (2016)	Trend (buildout)	Trend+ (expansion)	Existing	Trend (buildout)	Trend+ (expansion)
Hillsborough County	884,600	1,277,500	1,464,000	402,000	660,300	674,800
City of Tampa	347,900	465,500	465,500	388,000	551,300	551,300
Plant City	35,500	69,800	70,700	27,100	83,100	83,100
Temple Terrace	24,800	28,000	28,000	13,700	17,100	17,100



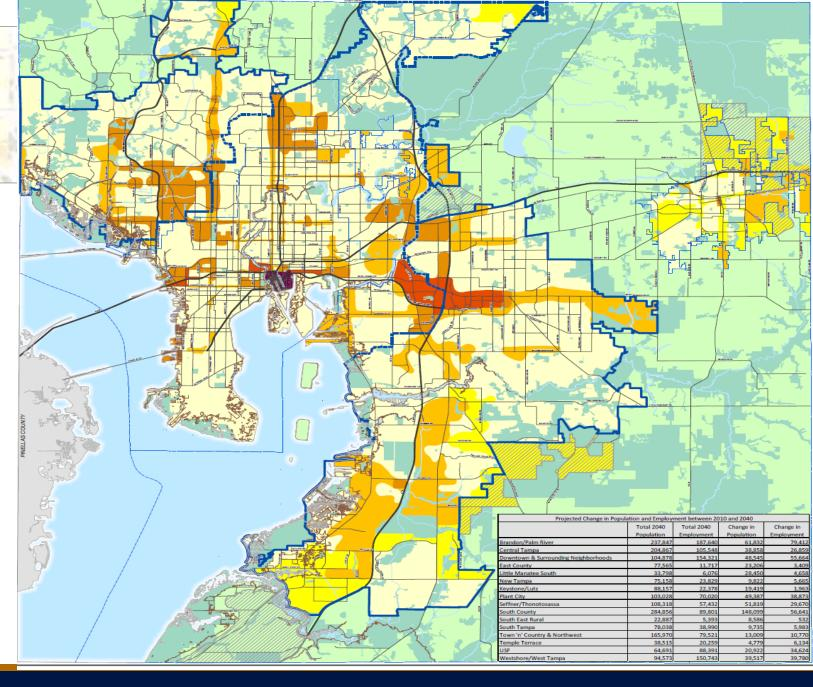
Scenario Test: How will the market respond?

- Pressure to expand Urban Services Area.
- Redevelopment.
- Infill and intensification.
- Potential export of Population & Jobs.




2040 Vision

Maintain general consistency with 2040 Vision



Next Steps



- Continue to work with local government staff.
- Presentations to County and Cities.
- Finalize "Trend+" (expansion) scenario.
- Develop alternative scenarios.

Schedule and Process

2017 2018
OCT JAN APR JUL OCT

Background Research

Trend Scenario

Alternative Scenarios

Public Outreach

Hybrid Scenario

Project Complete



Hillsborough County 2045 Population and Employment Projections and Allocations Project Update

Planning Commission March 12, 2018

